

M12 FEMALE 90° LED

PUR 3X0.34 GRAY, UL/CSA, drag ch 5m

Female 90° M12, 4-pole 2× LED (PNP) bridged

Art-No. 7005 - M12 Lite - (plastic hexagonal screw) on request

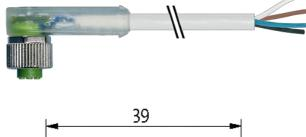
Plastic housings with good resistance against chemicals and oils.

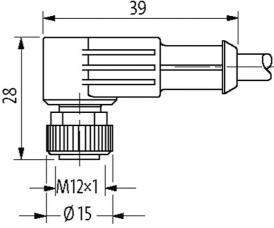
The resistance to aggressive media should be individually tested for your application. Further details on request.

Further cable lengths on request.

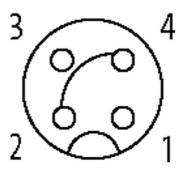
Link to Product

Illustration





Female



Product may differ from Image

Approvals





* only for products with UL/CSA approved cable

cCSAus

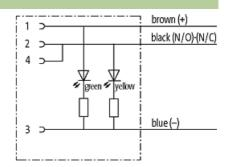
Form		
Form	12401	
Technical Data		
Operating voltage	24 V DC ±25%	
Operating voltage (only UL listed)	max. 30 V DC	
Rated surge voltage	0.8 kV	
Operating current per contact	max. 4 A	
Material group	IEC 60664-1, category I	
LED display	(yellow/green)	
Locking of ports	Screw thread (M12×1 mm) recommended torque 0.6 Nm, self-securing	
Compression gland	M12 (SW13)	
Protection	IP65, IP66K, IP67 inserted and tightened (EN 60529)	
Locking material	Zinc die casting, matte nickel plated	
Material	PUR	
suitable for corrugated tube (internal Ø)	10 mm	
General data		
Standards	DIN EN 61076-2-101 (M12)	
Pollution Degree	3	
Temperature range	-25+85 °C, depending on cable quality	
Cables		
No./diameter of wires	3× 0.34 mm²	
C-track properties	10 Mio.	
Wire isolation	PP (br, bl, bk)	
Material (jacket)	PUR (UL/CSA)	
Outer Ø	4.1 mm ±5%	
Bend radius (moving)	10× outer Ø	
Temperature range (fixed)	-40+80 °C	
Temperature range (mobile)	-25+80 °C	
Cable identification	233	
Cable Type	3 (PUR)	
Approval (cable)	cURus (AWM-Style 20549/10493); CE conform	
Cable weight [g/m]	29,70	
Material (wire)	Cu wire, bare	
Resistor (core)	max. 57 Ω/km (20 °C)	
Single wire Ø (core)	0.1 mm	
Construction (core)	42× 0.1 mm (multi-strand wire class 6)	
Diameter (core)	3× 0.34 mm²	
AWG	similar to AWG 22	
Material (wire isolation)	PP	
Material property (wire isolation)	CFC-, halogen-, cadmium-, silicone- and lead-free	
Shore hardness (wire isolation)	70 ±5 D	
Wire-Ø incl. isolation	1.25 mm ±5%	
Color/numbering of wires	br, bk, bl	



stay connected

Stranding combination	3 wires twisted
Shield	no
Material (jacket)	PUR
Material property (jacket)	CFC-, halogen-, cadmium-, silicone- and lead-free, matt, low-adhesion, machine easy to process, abrasion-resistant, hydrolysis and microbial resistant
Shore hardness (jacket)	90 ±5 A
Outer-Ø (jacket)	4.1 mm ±5%
Color (jacket)	gray
chemical resistance	good resistance to oil, gasoline and chemicals (EN 60811-404)
thermal resistance	flame retardand UL 1581 Section 1090 (H), CSA FT2 / IEC 60332-2-2
Nominal voltage	300 V AC
Test voltage	2500 V AC
Current load capacity	to DIN VDE 0298-4
Temperature range (fixed)	-40+80 °C, (+90 °C at max. 10 000 operating hours)
Temperature range (mobile)	-25+80 °C, (+90 °C at max. 10 000 operating hours)
Bend radius (fixed)	5× outer Ø
Bend radius (moving)	10× outer Ø
No. of bending cycles (C-track)	max. 10 Mio. (25 °C)
Travel speed (C-track)	max. 3 m/s
Acceleration (C-track)	max. 10 m/s ²
Torsion stress	±180°/m
No. of torsion cycles	max. 2 Mio. (25 °C)
Torsion speed	35 cycles/min
Jacket Color	gray
Commercial data	
country of origin	DE
customs tariff number	85444290
EAN	4048879203883
eClass	27279218
Packaging unit	1

Sketch



Product may differ from Image