

M12 MALE 0° / M12 FEMALE 90°

PUR 5X0.34 gy UL/CSA, drag ch 0.4m

Male straight - female 90°

M12 - M12, 5-pole

Art-No. 7005 - M12 Lite - (plastic hexagonal screw) on request

Plastic housings with good resistance against chemicals and oils.

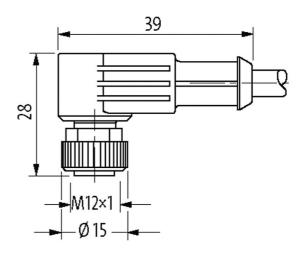
The resistance to aggressive media should be individually tested for your application. Further details on request.

Further cable lengths on request.

Link to Product

Illustration





Product may differ from Image

Approvals



* only for products with UL/CSA approved cable

cCSAus

EAC

F	0	r	ı	1	

Form	40141	
Technical Data		
Operating voltage	max. 125 V AC/DC	
Operating voltage (only UL listed)	max. 30 V AC/DC	
Rated surge voltage	1.5 kV	
Operating current per contact	max. 4 A	
Material group	IEC 60664-1, category I	
Coding	A-coded	
Locking of ports	Screw thread (M12×1 mm) recommended torque 0.6 Nm, self-securing	
Compression gland	M12 (SW13)	

The information in this brochure has been compiled with the utmost care.

Liability for the correctness completeness and topicality of the information is restricted to gross negligence. Version: 02/21

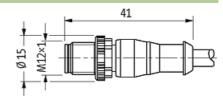


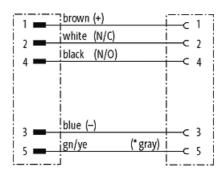
Protection	IP65, IP66K, IP67 inserted and tightened (EN 60529)	
Locking material	Zinc die casting, matte nickel plated	
Material	PUR	
suitable for corrugated tube (internal Ø)	10 mm	
General data		
Standards	DIN EN 61076-2-101 (M12)	
Pollution Degree	3	
Temperature range	-25+85 °C, depending on cable quality	
Cables		
No./diameter of wires	5× 0.34 mm²	
Wire isolation	PP (br, wh, bl, bk, gnye)	
C-track properties	10 Mio.	
Material (jacket)	PUR (UL/CSA)	
Outer Ø	4.8 mm ±5%	
Bend radius (moving)	10× outer Ø	
Temperature range (fixed)	-40+80 °C	
Temperature range (mobile)	-25+80 °C	
Cable identification	235	
Cable Type	3 (PUR)	
Approval (cable)	cURus (AWM-Style 20549/10493); CE conform	
Cable weight [g/m]	41,80	
Material (wire)	Cu wire, bare	
· · · · · · · · · · · · · · · · · · ·		
Resistor (core)	max. 57 Ω/km (20 °C)	
Single wire Ø (core)	0.1 mm	
Construction (core)	42× 0.1 mm (multi-strand wire class 6)	
Diameter (core)	5× 0.34 mm²	
AWG	similar to AWG 22	
Material (wire isolation)	PP	
Material property (wire isolation)	CFC-, halogen-, cadmium-, silicone- and lead-free	
Shore hardness (wire isolation)	70 ±5 D	
Wire-Ø incl. isolation	1.25 mm ±5%	
Color/numbering of wires	br, bk, bl, wh, gnye longitudinally striped	
Stranding combination	5 wires twisted around central filler	
Shield	no	
Material (jacket)	PUR	
Material property (jacket)	CFC-, halogen-, cadmium-, silicone- and lead-free, matt, low-adhesion, machine easy to process, abrasion-resistant, hydrolysis and microbial resistant	
Shore hardness (jacket)	90 ±5 A	
Outer-Ø (jacket)	4.8 mm ±5%	
Color (jacket)	gray	
chemical resistance	good resistance to oil, gasoline and chemicals (EN 60811-404)	
thermal resistance	flame retardand UL 1581 Section 1090 (H), CSA FT2 / IEC 60332-2-2	
Nominal voltage	300 V AC	
Test voltage	2500 V AC	
Current load capacity	to DIN VDE 0298-4	
Temperature range (fixed)	-40+80 °C, (+90 °C at max. 10 000 operating hours)	
Temperature range (mobile)	-25+80 °C, (+90 °C at max. 10 000 operating hours)	
porataro rango (moono)		



stay connected

Bend radius (fixed)	5× outer Ø
Bend radius (moving)	10× outer Ø
No. of bending cycles (C-track)	max. 10 Mio. (25 °C)
Travel speed (C-track)	max. 3 m/s
Acceleration (C-track)	max. 10 m/s ²
Torsion stress	±180°/m
No. of torsion cycles	max. 2 Mio. (25 °C)
Torsion speed	35 cycles/min
Jacket Color	gray
Commercial data	
country of origin	CZ
customs tariff number	85444290
EAN	4048879412773
eClass	27279218
Packaging unit	1
Sketch	



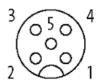


(* for cable type 126, 732, 219, 619)

Male

Female





Product may differ from Image